

Friday, April 13, 2018

FX Themes/Strategy/Trading Ideas

- The dollar climbed marginally against most (except against the GBP) of its G10
 peers on Thursday as US-centric uncertainty abated, with the JPY and CHF
 also underperforming across the board.
- Meanwhile, the EUR also softened post-ECB meeting minutes, with council
 members dwelling on potential uncertainty from global trade tensions while
 also noting (again) that the strengthening EUR presented both a source of
 significant uncertainty as well as being a damper on inflation prospects.
- With Trump easing off the pedal with respect to the TPP and Syria, the FXSI (FX Sentiment Index) slipped further within Risk-Neutral territory on Thursday. However, note that lingering uncertainties may yet persist. Note the less than enthusiastic reaction of the cyclical currencies to the perceived improvement in risk appetite. In addition, EM equities in aggregate were flattish despite positive EZ/US equities.
- For today, the Fed's Rosengren (1200 GMT), Bullard (1300 GMT), and Kaplan (1700 GMT) are scheduled to speak, while the global data feed is relatively sparse save for German March CPI (0600 GMT) and US April Michigan consumer sentiment (1400 GMT).
- Overall, aggregate rate differential arguments remain mixed at this juncture and do not present a compelling case for broad dollar outperformance on an extended horizon. In the interim, apart from risk appetite considerations (lift USD-JPY if sentiment remains positively bolstered), both the GBP and the CAD may be expected to remain resilient against the greenback into the end of the week.

Treasury Research & Strategy

Emmanuel Ng

+65 6530 4073

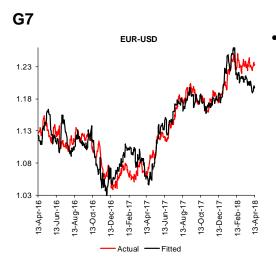
ngcyemmanuel@ocbc.com

Terence Wu

+65 6530 4367

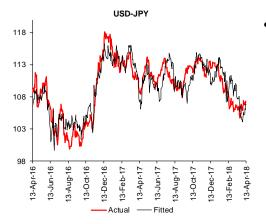
TerenceWu@ocbc.com





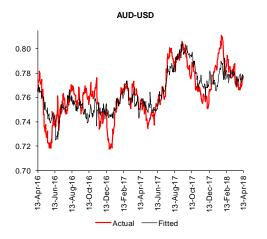
EUR-USD Despite the latest ECB minutes, we expect ECB rhetoric in the coming weeks to prove mildly supportive for EUR prospects. Short term implied valuations are slightly subdued in the near term and the pair may continue to loiter in the neighborhood of tis 55-day MA (1.2337).

Source: OCBC Bank



• **USD-JPY** Stay constructive on the USD-JPY in the current environment with short term implied valuations for USD-JPY providing added buoyancy at this juncture. Look to accumulate within 107.00-107.90.

Source: OCBC Bank



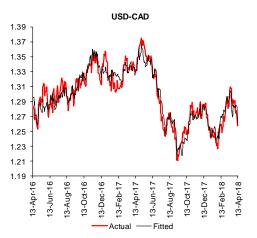
Source: OCBC Bank

AUD-USD The RBA's Financial Stability Review this morning drew attention to potential external downside risks but investors remained unperturbed with respect to the AUD. Short term implied valuations meanwhile remain steady and beyond the 100-day MA (0.7791), look to the 55--day MA (0.7808) and the 200-day MA (0.7815).





remain poised higher if BOE rate hike expectations continue to be fueled. Short term implied valuations for GBP-USD meanwhile remain largely supportive and expect an attempt to base build off 1.4175 for 1.4300 before a re-assessment.



 USD-CAD We continue to favor a top heavy profile for the USD-CAD especially if investor fears continue to dissipate.
 Meanwhile, short term implied valuations for the USD-CAD continue to probe south and a failure to re-take the 200-day MA (1.2626) may set the pair up for 1.2500.

Source: OCBC Bank

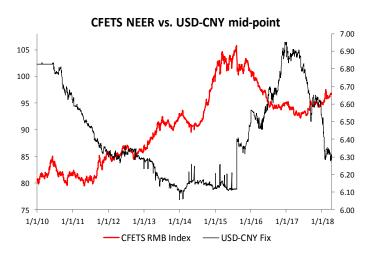
Asian FX

- Pending China March trade numbers today (and China March monetary and lending aggregates scheduled possibly over the weekend), expect the ACI (Asian Currency Index) to remain supported to range bound pending further news flow and despite Asian equities.
- Net portfolio inflows in Asia meanwhile remain less than encouraging for any potential Asian FX outperformance. Note that net inflows for South Korea continue to moderate, net outflows for Taiwan continue to deepen, hitherto net equity inflows for India are also moderating (keeping the overall flow balance positive but consolidative), although net bond inflows for Indonesia continue to strengthen. Meanwhile, net equity outflows for the Philippines remain significant, while the net inflow balance for Thailand is moderating slightly (net bond inflows easing). Overall, look to the IDR to potentially outperform within this framework, given also the latest rating upgrade news flow.
- Indonesia: Moody's upgraded Indonesia's credit rating to Baa2 from Baa3, with a stable outlook. The upgrade is based on an "increasingly credible and effective policy framework" and an improvement in "financial buffers", and a



"prudent fiscal and monetary policy". We think this move will be mildly supportive for the IDR and government bonds. We may see actual portfolio inflows to pick up further in response to the upgrade.

- Hong Kong: The HKD hit the weak end of its trading range early on Thursday.
 The HKMA purchased a total of HK\$3.26b to defend the 7.85 level. With the
 interest rate differential-e still wide, expect the HKD to hover near the 7.85
 level. Overall, with sustained intervention from the HKMA, the draining of
 liquidity should cause the HIBOR to rise gradually to close the rate gap.
- **SGD NEER:** Despite the slope steepening this morning by the MAS, the SGD NEER is softer on the day at around +0.50% above its perceived parity (1.3185). NEER-implied USD-SGD thresholds are however higher on the day and the basket may continue to hover within +0.40% (1.3133) and +0.70% (1.3094). From a technical perspective, expect range trading to persist within 1.3070 and the 55-day MA (1.3159) up top.
- CFETS RMB Index: The USD-CNY mid-point firmed (slightly more than expected) to 6.2898 from 6.2834 on Thursday. This however still saw the CFETS RMB Index gaining to 96.97 from 96.91 yesterday.





Source: OCBC Bank, Bloomberg

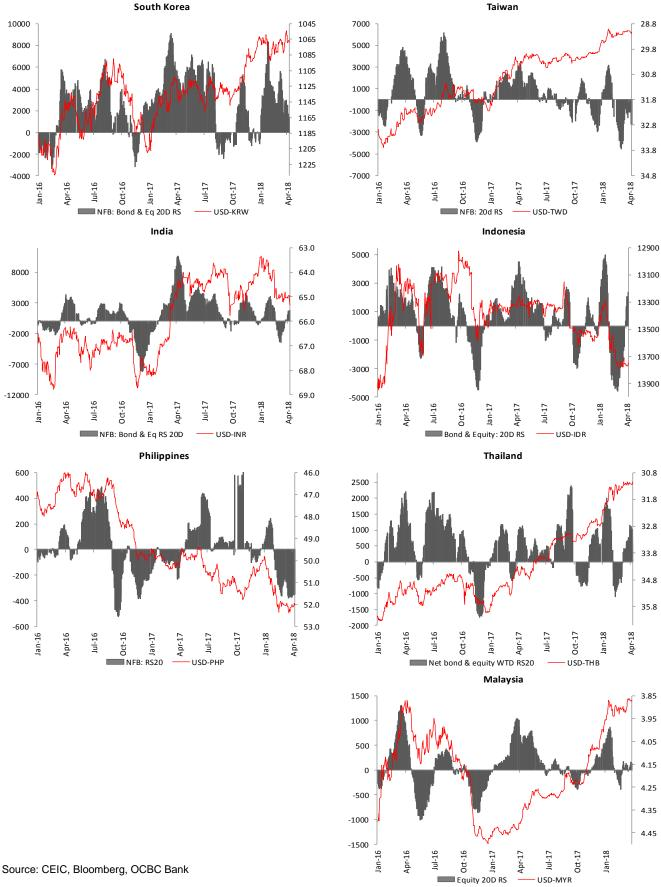


Currency	S.T. bias	Rationale
USD-CNH	\leftrightarrow	Relative stability of RMB Index, RMB to shoulder potential volatility instead, watch US-Sino tensions
USD-KRW	\leftrightarrow	Easing tensions with the North, net portfolio inflows moderating somewhat,inflation projection downgraded
USD-TWD	↔/↑	Net equity outflows, new CBC govenor non-hawkish
USD-INR	↔/↓	RBI static in March, foreign investor limit on government bonds eased, net equity inflows moderating, less aggressive fiscal borrowing plans
USD-SGD	↔/↓	NEER hovering around parity; MAS steepns NEER slope in April, pair buffeted by global trade tension headlines
USD-MYR	↔/↓	BNM remains accommodative; country on election watch
USD-IDR	↔/↓	Rating upgrade, BI containing IDR volatility, sees little room to cut rates; fundamentals intact, rebound in net bond inflows
USD-THB	\leftrightarrow	BOT remains accommodative, strong bond inflows may now consolidate
USD-PHP	↔/↓	Net equity outflows, BSP downplaying rate hike expectations but remains vigilant towards inflation risks

Source: OCBC Bank

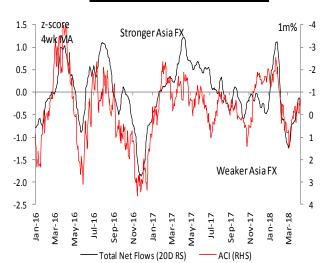






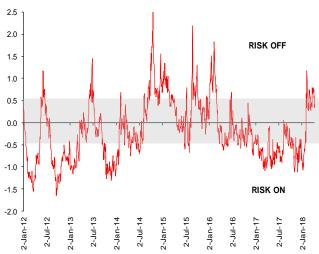






Source: OCBC Bank Source: OCBC Bank

FX Sentiment Index



1M Correlation Matrix

	DXY	USGG10	CNY	SPX	MSELCAPF	CRY	JPY	CL1	VIX	ITRXEX	CNH	EUR
DXY	1.000	-0.059	0.383	0.166	-0.087	-0.552	0.446	-0.509	-0.330	-0.144	0.352	-0.960
SGD	0.553	0.448	0.810	0.242	0.281	-0.413	-0.138	-0.398	-0.148	-0.201	0.775	-0.647
CHF	0.551	-0.190	-0.271	-0.261	-0.539	-0.048	0.848	0.209	-0.065	0.276	-0.218	-0.616
JPY	0.446	-0.063	-0.216	0.080	-0.255	0.013	1.000	0.046	-0.379	-0.035	-0.185	-0.426
CNY	0.383	0.657	1.000	0.596	0.679	-0.395	-0.216	-0.561	-0.386	-0.509	0.955	-0.439
CNH	0.352	0.539	0.955	0.498	0.610	-0.304	-0.185	-0.543	-0.298	-0.477	1.000	-0.413
IDR	0.288	-0.171	0.063	-0.436	-0.517	-0.028	0.231	0.225	0.277	0.321	0.069	-0.428
CAD	0.271	0.264	0.658	0.476	0.554	-0.538	-0.564	-0.655	-0.245	-0.476	0.552	-0.172
THB	0.234	-0.120	0.236	-0.398	-0.369	-0.085	0.102	0.183	0.379	0.377	0.198	-0.360
INR	0.114	0.150	-0.011	-0.129	-0.026	0.346	0.254	0.473	0.059	0.252	0.009	-0.204
TWD	-0.040	0.378	0.275	0.533	0.455	0.408	0.474	-0.098	-0.610	-0.546	0.286	0.051
USGG10	-0.059	1.000	0.657	0.702	0.663	0.090	-0.063	-0.026	-0.549	-0.297	0.539	-0.005
MYR	-0.155	0.762	0.798	0.644	0.822	0.016	-0.529	-0.226	-0.354	-0.457	0.729	0.122
AUD	-0.345	0.381	0.149	0.652	0.569	0.297	0.120	-0.084	-0.572	-0.571	0.116	0.416
NZD	-0.414	-0.031	-0.453	0.036	-0.104	0.525	0.515	0.399	-0.184	-0.083	-0.400	0.400
PHP	-0.463	0.074	0.050	-0.370	-0.187	-0.021	-0.652	0.253	0.565	0.452	-0.022	0.370
KRW	-0.661	0.428	0.198	0.002	0.249	0.378	-0.499	0.382	0.225	0.123	0.192	0.569
GBP	-0.692	0.019	-0.514	-0.505	-0.308	0.646	0.060	0.847	0.467	0.593	-0.484	0.552
EUR	-0.960	-0.005	-0.439	-0.043	0.151	0.511	-0.426	0.396	0.186	0.006	-0.413	1.000

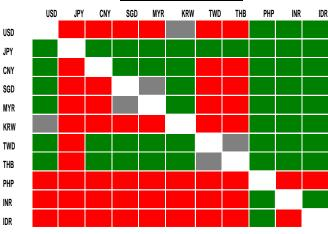
Source: Bloomberg

Technical support and resistance levels

	S2	S 1	Current	R1	R2
EUR-USD	1.2300	1.2327	1.2329	1.2400	1.2418
GBP-USD	1.3991	1.4200	1.4235	1.4247	1.4257
AUD-USD	0.7643	0.7700	0.7772	0.7780	0.7785
NZD-USD	0.7283	0.7300	0.7375	0.7388	0.7390
USD-CAD	1.2527	1.2545	1.2588	1.2600	1.2626
USD-JPY	106.82	107.00	107.38	107.49	107.89
USD-SGD	1.3071	1.3100	1.3120	1.3163	1.3186
EUR-SGD	1.6075	1.6100	1.6175	1.6200	1.6226
JPY-SGD	1.2193	1.2200	1.2219	1.2300	1.2324
GBP-SGD	1.8415	1.8600	1.8676	1.8688	1.8700
AUD-SGD	1.0031	1.0100	1.0197	1.0200	1.0209
Gold	1307.98	1329.75	1337.70	1358.28	1365.40
Silver	16.40	16.48	16.49	16.50	16.73
Crude	62 90	66.80	66.84	66.90	67.45

Source: OCBC Bank

G10 FX Heat Map AUD NZD EUR GBP JPY CAD USD SGD MYR AUD NZD EUR GBP JPY CAD USD SGD

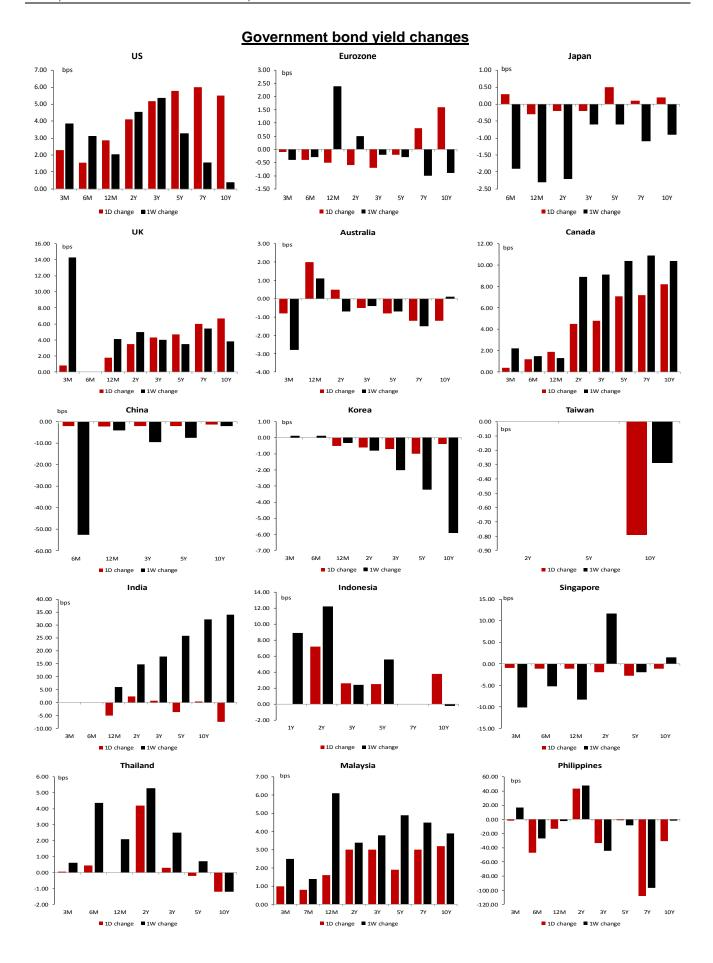


Asia FX Heat Map

Source: OCBC Bank

Source: OCBC Bank







FX Trade Ideas

	Inception		B/S	Currency	Spot	Target	Stop/Trailing Stop	Rationale	
	TACTICAL								
	-		-	-	-	-		-	
	STRUCTURA	AL							
1	19-Jan-18		В	EUR-USD	1.2274	1.2865	1.1975	ECB likely to alter its forward guidance into the spring	
2	31-Jan-18		s	USD-JPY	108.67	102.35	111.85	Market fixation on USD weakness, despite mitigating factors and the BOJ	
3	15-Feb-18		В	GBP-USD	1.4014	1.4855	1.3590	Borad dollar vulerability coupled with hawkish BOE expectations.	
	RECENTLY (CLOSED TRAD	E IDEA	S					
	Inception	Close	B/S	Currency	Spot		Close	Rationale	P/L (%)
1	09-Feb-18	15-Feb-18	В	USD-CAD	1.2600		1.2470	Softer crude and fragile appetite towards the cyclicals	-1.03
2	22-Feb-18	09-Mar-18	В	USD-CAD	1.2696		1.2820	Post FOMC minutes, rising implied valuations for the pair	+0.99
3	06-Mar-18	12-Mar-18	s	AUD-USD	0.7765		0.7855	Non-hawkish RBA meeting outcome, vulnerability to USD resilience	-1.14
4	08-Mar-18	13-Mar-18	s	USD-JPY	106.00		106.85	White House policy uncertainty, risk aversion	-0.83
* re	ealized							1Q 18 Return	1

Source: OCBC Bank



This publication is solely for information purposes only and may not be published, circulated, reproduced or distributed in whole or in part to any other person without our prior written consent. This publication should not be construed as an offer or solicitation for the subscription, purchase or sale of the securities/instruments mentioned herein. Any forecast on the economy, stock market, bond market and economic trends of the markets provided is not necessarily indicative of the future or likely performance of the securities/instruments. Whilst the information contained herein has been compiled from sources believed to be reliable and we have taken all reasonable care to ensure that the information contained in this publication is not untrue or misleading at the time of publication, we cannot guarantee and we make no representation as to its accuracy or completeness, and you should not act on it without first independently verifying its contents. The securities/instruments mentioned in this publication may not be suitable for investment by all investors. Any opinion or estimate contained in this report is subject to change without notice. We have not given any consideration to and we have not made any investigation of the investment objectives, financial situation or particular needs of the recipient or any class of persons, and accordingly, no warranty whatsoever is given and no liability whatsoever is accepted for any loss arising whether directly or indirectly as a result of the recipient or any class of persons acting on such information or opinion or estimate. This publication may cover a wide range of topics and is not intended to be a comprehensive study or to provide any recommendation or advice on personal investing or financial planning. Accordingly, they should not be relied on or treated as a substitute for specific advice concerning individual situations. Please seek advice from a financial adviser regarding the suitability of any investment product taking into account your specific investment objectives, financial situation or particular needs before you make a commitment to purchase the investment product. OCBC and/or its related and affiliated corporations may at any time make markets in the securities/instruments mentioned in this publication and together with their respective directors and officers, may have or take positions in the securities/instruments mentioned in this publication and may be engaged in purchasing or selling the same for themselves or their clients, and may also perform or seek to perform broking and other investment or securities-related services for the corporations whose securities are mentioned in this publication as well as other parties generally.

This report is intended for your sole use and information. By accepting this report, you agree that you shall not share, communicate, distribute, deliver a copy of or otherwise disclose in any way all or any part of this report or any information contained herein (such report, part thereof and information, "Relevant Materials") to any person or entity (including, without limitation, any overseas office, affiliate, parent entity, subsidiary entity or related entity) (any such person or entity, a "Relevant Entity") in breach of any law, rule, regulation, guidance or similar. In particular, you agree not to share, communicate, distribute, deliver or otherwise disclose any Relevant Materials to any Relevant Entity that is subject to the Markets in Financial Instruments Directive (2014/65/EU) ("MiFID") and the EU's Markets in Financial Instruments Regulation (600/2014) ("MiFIR") (together referred to as "MiFID II"), or any part thereof, as implemented in any jurisdiction. No member of the OCBC Group shall be liable or responsible for the compliance by you or any Relevant Entity with any law, rule, regulation, guidance or similar (including, without limitation, MiFID II, as implemented in any jurisdiction).

Co.Reg.no.:193200032W